### This unit offers anti-siphon protection.

The freezeless Model 17 is designed and intended for yearround residential irrigation purposes regardless of outside temperature. This faucet will not rupture from freezing when the valve is shut off and the hose is removed. The Model 17 contains an integral backflow protection device which protects up to 125 psi of backpressure and therefore does not require and add-on vacuum breaker.

#### **SPECIFICATIONS:**

· Manufactured under one or more of the following

For Patent Information see: HTTP://www.Woodfordmfg.com/Patents

- ASSE 1019 Type C Listed
- · CSA, cUPC Approved



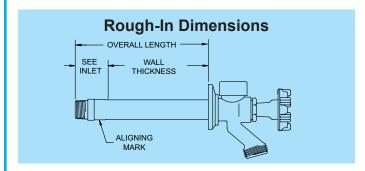




### **FEATURES:**

- 3/4" male hose thread nozzle
- · Stainless steel seat eliminates wire draw
- EPDM packing to prevent leaking
- · Full circle operating threads on valve body and retainer
- · No-lead solder
- Standard "O" size seat washer
- · Powder-coated, die cast aluminum handle
  - Optional Tee Key available (extra charge)
- · Adjustable polycarbonate wall flange
- MAX PRESSURE 125 p.s.i.

**WARNING** - Faucet must be installed with downward pitch toward nozzle and hose must be removed in freezing weather or faucet may freeze and burst. Not intended for continuous use applications.



Wall Thickness (inches)

4	6	8	10	12	14	16	18	20	22	24
1.2	1.3	1.4	1.5	1.6	1.7	1.8	1.9	2.0	2.1	2.2

Shipping Wt. Ea. (lbs)

\*Overall Length Dimension: Add wall thickness and inlet option length shown in chart above.

For Installation / Troubleshooting Instructions go to www.woodfordmfg.com or call 1-800-621-6032

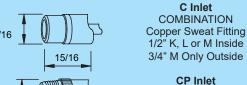
# Freezeless

# **Anti-Siphon** Wall Faucet Model 17

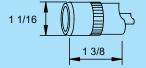




### **Inlet Descriptions**

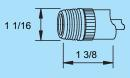


COMBINATION 1/2" Male Pipe Thread 1/2" Female Sweat

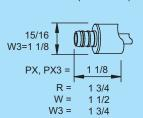


1 1/4

C3 Inlet 3/4" Female Sweat Fitting



P Inlet COMBINATION 1/2" Female Pipe Thread 3/4" Male Pipe Thread

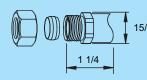


1/2" PEX Tube Fitting **PX3 INLET** 3/4" PEX Tube Fitting R Inlet

PX Inlet

1/2" Rehau Tube Fitting W Inlet 1/2" Wirsbo Tube Fitting

**W3 INLET** 3/4" Wirsbo PEX Tube Fitting



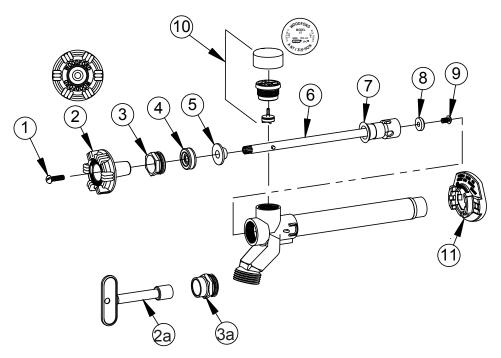
**CM** Inlet **COMBINATION** 1/2" Compression Fitting

1/2" Copper Sweat Fitting

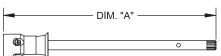
When ordering, specify model, inlet and wall thickness.

©2019 WOODFORD Mfg. Co. Rev. 05/19 Form No. 17.112





MODEL 17 PARTS LIST							
ITEM	PART#	DESCRIPTION					
1	30002	Handle Screw					
2	30096	Wheel Handle - Round Powder Coated Die Cast Aluminum					
2a	50012	Tee Key (Optional)					
3	30059	Packing Nut					
3a	30512	Packing Nut w/deep stem guard (Optional)					
4	30560	EPDM Packing					
5	30421	Packing Support Washer					
6	35XXX	Valve Stem Assembly (See chart at right) Includes Items 6, 7, 8 & 9					
7	30459	Check Valve					
8	30008	Valve Seat Rubber					
9	30009	Retainer Screw					
10	RK-17VB	Vacuum Breaker Float Kit					
11	30098	Adjustable Flange					
	RK-17MH	Repair Kit (Includes items 1-5, & 7-10)					



VALVE STEM ASSEMBLY DIM "A"								
Wall Thickness	Overall Length	Part No.						
4	5 7/8"	35720						
6	7 7/8"	35721						
8	9 7/8"	35722						
10	11 7/8"	35723						
12	13 7/8"	35724						
14	15 7/8"	35725						
16	17 7/8"	35736						
18	19 7/8"	35726						
20	21 7/8"	35737						
22	23 7/8"	35738						
24	25 7/8"	35727						



For more information contact...

## WOODFORD MANUFACTURING COMPANY

2121 Waynoka Road, Colorado Springs, Colorado 80915 • Phone: (800) 621-6032 • Fax: (800) 765-4115 To view our complete product line visit: www.woodfordmfg.com or email: sales@woodfordmfg.com A Division Of WCM Industries, Inc.

©2019 WOODFORD Mfg. Co. Rev. 05/19 Form No. 17.112