
DARSEY 10242STS - DARSEY BATH & SHOWER SUITES

 $102 \times 42 \times 78$ $^{3}\!\!/_{4}$ inches

SOAKER MODEL #10242STS WHIRLPOOL MODEL #10242STSWP



AQUATIC ADVANTAGE

- National distribution
- 6 manufacturing facilities
- Private fleet
- Centralized customer service
- Field support

COLOR OPTIONS

Stock	Upgraded	Premium
White	Almond Linen/Biscuit Bone	Black Mexican Sand Sand Bar Sterling Silver

FEATURES

- 2-piece tub & shower suite
- 42" x 42" shower with integral toiletry shelf and seat
- 60" x 42" bathtub with pony wall, 2-sided wainscot and integral skirt
- Subway tile
- Molded toiletry shelves
- 7 ⁵/₈" wainscot
- 1 seat
- Right or left hand tub location
- Ergonomic backrest
- Slip-resistant textured bottom
- AcrylX™ applied acrylic surface
- Lifetime limited warranty

Whirlpool Features:

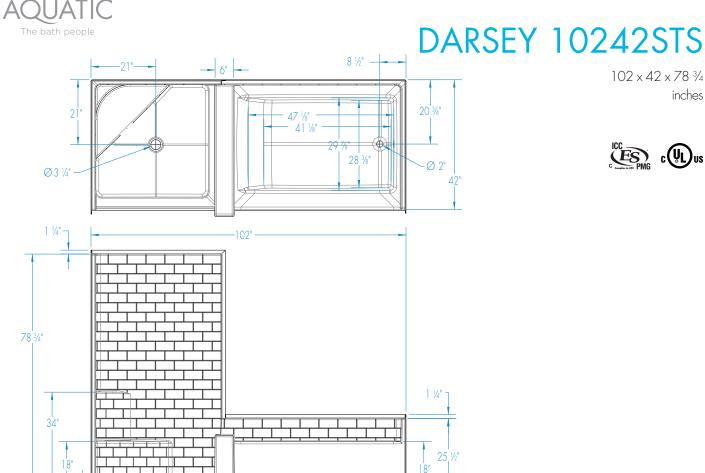
- 6 directional hydrotherapy jets
- Available in White or Biscuit/Linen only
- Color matched trim
- Pneumatic on/off control
- Advanced safety suction system

OPTIONS

- Removable access panel (whirlpool models)
- Designer drain, waste & overflow
- Shower Door Series L051







FEATURES

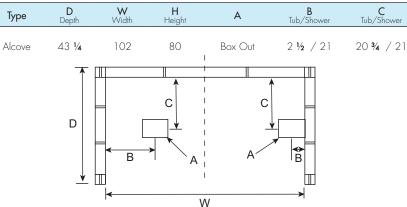
Dimensional Tolerance ± %". Dimensions needed for site preparation should be measured from the unit. Aquatic assumes no responsibility for preparatory work.

Model #	Material	Wall Finish	Jets	Motor	Controls	Drain	Net Wt. Ibs	Pkg. Wt. Ibs
Soaker #10242STS	AcrylX™	Subway Tile	0	_	-	LH or RH	240	250
Whirlpool #10242STSVVP	AcrylX™	Subway Tile	6	63 GPM	Pneumatic	LH or RH	290	300

DIMENSIONS

Specifications	inches			
Width: Overall / Net	102			
Depth: Overall / Net	43 ¼ / 42			
Height: Overall / Net	80 / 78 ¾			
Enclosure Opening	-			
Skirt Height	18			
Drain Rough-In (from Back Wall)	20 ¾ tub / 21 shower			
Drain Rough-In (from Side Wall)	2 1⁄2 tub / 21 shower			
Drain: Diameter / Clearance	2 / ¾ tub 3 ¼ / ¾ shower			

FRAMING DIMENSIONS inches



SUMP DATA

Top of Drain to	Capacity	Capacity Min. Operating Overflow Capacity – gal gal	WIDTH @ centerline		DEPTH @ centerline	
Bottom of Overflow			Тор	Bottom	Тор	Bottom
12 1/8	67	50	51 %	41 1/8	29 %	26 %